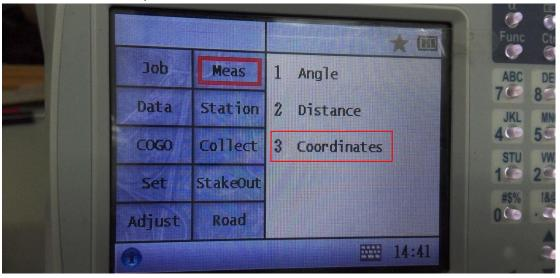


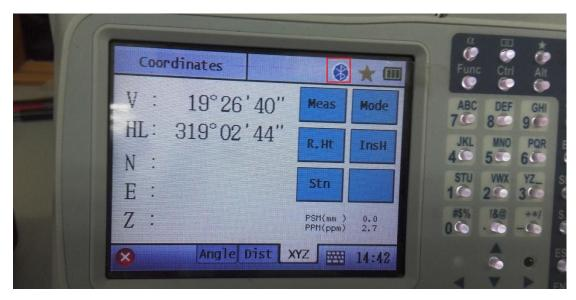
1. Choose Set, then Bluetooth



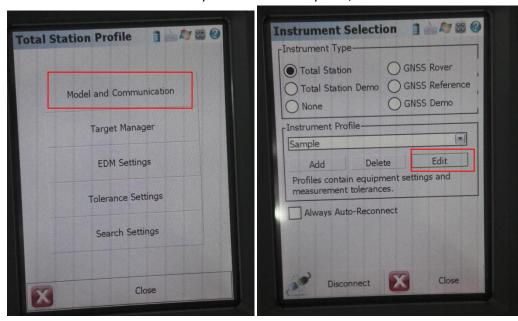
2. Set Bluetooth ON, keyword 1234, click $\sqrt{}$



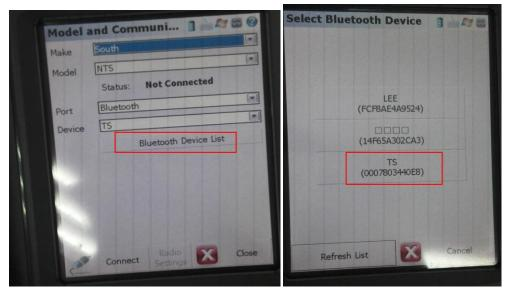
3. Choose Meas, then 3 Coordinates




4. In measurement screen when you see bluetooth Symbol, it means Bluetooth is turned on.



5. On Field Genius, select Total Station and Edit.



6. Choose South/ NTS/ Bluetooth, then click Bluetooth Device list, choose TS





7. Input PIN code 1234 then choose OK, click Connect.